UI Dark Patterns and Where to Find Them: A Study on Mobile Applications and User Perception

Linda Di Geronimo, Larissa Braz, Enrico Fregnan, Fabio Palomba, Alberto Bacchelli

Department of Informatics, University of Zurich, Switzerland {digeronimo, larissa, fregnan, palomba, bacchelli} @ifi.uzh.ch

ABSTRACT

A Dark Pattern (DP) is an interface maliciously crafted to deceive users into performing actions they did not mean to do. In this work, we analyze Dark Patterns in 240 popular mobile apps and conduct an online experiment with 589 users on how they perceive Dark Patterns in such apps. The results of the analysis show that 95% of the analyzed apps contain one or more forms of Dark Patterns and, on average, popular applications include at least seven different types of deceiving interfaces. The online experiment shows that most users do not recognize Dark Patterns, but can perform better in recognizing malicious designs if informed on the issue. We discuss the impact of our work and what measures could be applied to alleviate the issue.

Author Keywords

Dark Patterns; Ethical Design; User Experiments

CCS Concepts

•Human-centered computing \rightarrow HCI theory, concepts and models;

INTRODUCTION

Over the last decade, the CHI research community has seen an increasing interest in investigating critical aspects of UX practice, not only related to the impact of UX on the society [28, 31, 62, 82], but also from the perspective of designers and the way they apply responsible changes [56, 58, 92]. One of the outcomes of such interest is the definition of *Dark Patterns* (DPs)—user interfaces that trick the users into doing something they did not mean to do [33]. For example, DPs include sneaking unwanted items into the basket, adding users to costly subscriptions, and misleading with double negatives (e.g., \boxtimes *Uncheck here not to download the add-on*). Dark Patterns can also lead users to over-share personal information [40, 98], thus potentially leading to privacy breaches. Users might involuntarily accept to share personal data or give more permission than intended.

Permission to make digital or hard copies of part or all of this work for personal or classroom use is granted without fee provided that copies are not made or distributed for profit or commercial advantage and that copies bear this notice and the full citation on the first page. Copyrights for third-party components of this work must be honored. For all other uses, contact the Owner/Author(s). *CHI* '20, *April* 25–30, 2020, *Honolulu, HI, USA*. © 2020 Copyright is held by the owner/author(s). ACM ISBN 978-1-4503-6708-0/20/04.

http://dx.doi.org/10.1145/3313831.3376600

Researchers have been studying Dark Patterns under different lenses. For instance, Moser et al. [65], analyzed 200 top e-commerce websites and found multiple UI elements that trigger buying in most websites. Similarly, Mathur et al. [63] found that 11% of 11k e-commerce top web applications use some forms of DPs in their designs. Moreover, substantial effort has been spent on the elicitation of taxonomies to categorize different types of Dark Patterns [35, 45]. One of the most recent studies has been presented by Gray et al. [45], who proposed five different types of Dark Patterns covering various aspects like redirection from a task to another or UI malicious interferences.

In this work, we continue the academic discourse on Dark Patterns by exploring two new angles: (1) how **prominent** Dark Patterns are in popular mobile apps and (2) whether **users are aware or can recognize the presence of DPs**. In fact, while previous studies aimed at presenting the existence of Dark Patterns or at classifying their different categories, there is still a noticeable lack of knowledge on how prominently they appear in popular mobile apps and on the perception of users. The case of mobile apps is critical because of their extreme pervasiveness and role in social life [68].

Defining an interface as a Dark Pattern can be open to interpretations [45, 60]; for example, asking a mobile app user to invite their friends in order to receive some in-app bonuses may seem inappropriate to some users but a legitimate business decision to others. In this work, we consider patterns to be dark when their UI and interaction seem to benefit the system instead of the user [45].

In particular, we analyzed 240 apps (30 for each of the 8 main categories of applications on the Google Play Store [12]) to identify the instances of Dark Patterns they contain, classifying them into the taxonomy proposed by Gray et al. [45]. Unlike all previous works in the field [45, 63, 65]—which classified dark patterns by analyzing screenshots of segments of pages—we applied an active process in which two researchers jointly used each app, performing a series of common tasks to reach certain goals (e.g., creating an account, visiting the setting page), similarly to cognitive walk-through techniques [70]. From this study, we found that mobile apps have, on average, more than seven instances of Dark Patterns.

Subsequently, we conducted an online experiment using five of the Dark Patterns found during the classification phase and studied whether users could perceive them (*DP-blindness*).

We found that users often cannot identify the presence of some malicious UI interactions, underlining the need for proper mechanisms to make users aware of malicious UIs and their potential threats.

With this work, we make the following contributions: (i) an analysis of Dark Patterns prevalence in popular mobile apps; (ii) a publicly available dataset [6] containing the recording of each app and its Dark Patterns classification; and (iii) the results and discussion of an online evaluation on the perception of users on Dark Patterns.

BACKGROUND

Many web/mobile applications could give the impression of tricking users: for example, by hiding relevant data or options. This situation led researchers to debate how ethical modern UX design is and investigate what Dark Patterns are used in the current digital world.

Ethical UX Design

Improving user interfaces and their usability is one of the main focuses of human-computer interaction. Frameworks, guidelines, and various techniques have been proposed to improve the user experience of applications [54, 71, 72, 81]. The ten heuristics by Nielsen, established in 1994, have been the foundation for further improvements of user interfaces [69]. With the advent of mobile devices, additional guidelines and rules have been proposed [49, 67, 78, 99].

Nevertheless, a usable application does not imply an ethical one. Although there is no widely established definition of 'Ethical UI', experts in the field have provided their take on it. For example, Karr stated on ethical design [52]:

"... I like to think of ethical things as thoughts, words, behaviors, designs, systems, and customs that are cumulatively more beneficial to life than they are harmful."

Also, Latham, from the UX Collective [59], connects ethical design to personal freedom and discusses that subtle manipulations in advertisements and digital media may condition our choices.

Gray *et al.*, [45] emphasize the important ethical aspects of Dark Patterns. While design is—by definition—a persuasive act and has the potential to manipulate the user [73, 74, 83], there are occasions where designers may abuse this power. In this respect, the HCI community is working toward a design that is more ethical [42, 47, 79, 84, 85] also for future UIs, such as home robots and proxemic interactions [46, 57].

In the context of ethical design, researchers often have criticized neuromarketing strategies [66, 86, 93, 97]. Neuromarketing is a new field that uses techniques such as fMRI [50], EEG [53], and gaze detection [55] to investigate the effects of marketing inputs [29, 53, 94, 96]. Among various discoveries, neuromarketing research found that the feeling of "loosing out" is particularly effective in influencing users [38, 39, 90]. Based on this finding, e-commerce websites use countdowns and limited offers to pressure customers [34, 48, 65]. Although neuromarketing "choices" may improve user engagement, as well as fasten certain interactions on the website [43, 61, 91], they may become unethical when employed to coerce users [65].

Researchers have classified the artificially created sense of urgency and scarcity (included in the design of many ecommerce websites) as a Dark Pattern [33, 35, 45]. However, Dark Patterns go beyond shopping activities. Games, social media, news applications, and more can all include malicious designs [30, 32, 33, 41, 98]. Since most teens today use mobile devices extensively (95% of adolescents have access to a smartphone and spend significant portions of their days consuming media on mobile phones [27]) and minors are more easily manipulable [36, 75, 95], the presence of Dark Patterns in mobile applications becomes urgently relevant. Despite this factor, there is still a lack of knowledge on the prominence and types of potentially malicious designs in everyday mobile apps—a gap that we address with the first part of this work.

Luguri and Strahilevitz [60] discuss Dark Patterns from a legal perspective and employed an online survey to study the impact of more aggressive Dark Patterns on users. In particular, Luguri and Strahilevitz faked a subscription system, where users were asked to accept or decline the offer of a six months (not free) data protection plan. In the mild version of the Dark Pattern, users could either 'Accept (recommended)' the program or click on 'Other options', where they could eventually refuse the plan. In the aggressive version of the pattern, upon decline, users were asked to read additional information about identify theft and then wait ten seconds. The authors found that 26% (mild option) and 42% (aggressive option) of the treated participants accepted the plan, in contrast to only 11% among the participants without Dark Patterns. With the second part of this work, we extend the findings discussed by Luguri and Strahilevitz, by studying blindness to Dark Patterns (DP-blindness). We hypothesize that Dark Patterns may also work because users are not always aware of the presence of Dark Patterns, especially in mild cases. DPblindness may be the new Ads on display-blindness [76, 37, 77, 51].

Taxonomies of Dark Patterns

The darkpatterns.org portal (established in 2010 by Brignull [33]) collects various examples of Dark Patterns on web and mobile applications, gathered through the reports of users via Twitter. Brignull's goal is to raise awareness on the topic while also proposing a classification of Dark Patterns into different categories. The examples tweeted with the hashtag #darkpatterns populate the 'Hall of Shame' of the portal.

Conti and Sobiesk [35] proposed a taxonomy with eleven classes of Dark Patterns with twenty subclasses. Among the various categories, authors included Distraction (*e.g.*, colors or blinking animations used to attract users) and Forced Work (*e.g.*, force users to watch an Ad) as types of Dark Patterns. Gray *et al.*, proposed the most recent taxonomy of Dark Patterns [45], re-defining Brignull's taxonomy by starting from a set of artifacts gathered from blogs, websites, and social media. The categorization of Dark Patterns, as delineated by Brignull, was made sharper and more general. Gray et al., [45] proposed five different types of Dark Patterns:

- **Nagging** is a redirection from the current task that can happen one or more times.
- **Obstruction** patterns block the task flow, making it harder to perform. The Obstruction class includes three subclasses: Intermediate Currency (multiple currencies, such as game gems), Price Comparison Prevention (uncopiable product names), and Roach Motel (easy to open an account, yet hard to delete it).
- **Sneaking** patterns try to disguise relevant information to the user. This category comprises four subclasses: Bait and Switch (a certain action seems to have a specific result; instead it causes another, unwanted outcome), Hidden Costs (an item initially costs X, but in the basket its value increases), Sneak into Basket (unwanted items are added in the basket), and Forced Continuity (*e.g.*, subscription is automatically continued after its free trial expires).
- Interface Interferences are UI manipulation that are biased towards certain UIs elements. This includes: Hidden Information (options to accept conditions are small/greyed-out), Preselection (unfavorable options are preselected), and Aesthetic Manipulation (distracting manipulation of the UI). This last subclass has four subsubclasses: Toying with emotions (countdown to offers), False Hierarchy (one option is more prevalent), *Disguised Ad* (interactive games), and Trick Questions (double negatives).
- Forced Action coerces users into performing certain tasks to obtain something. Three sub-classes belong to this type: Social Pyramid (adding friends to obtain benefits), Privacy Zuchering (sharing more personal data than intended), and Gamification (forced grinding tasks to obtain something otherwise available with money).

In this work, we use the aforementioned taxonomy by Gray *et al.*, [45], because it is the most updated. Although this taxonomy proved to perform well for our task, we had to extend the original meaning of Aesthetic Manipulation and Forced Action classes to include a few new DPs instances (we detail how we extended the taxonomy in the following section).

THE PERVASIVENESS OF DARK PATTERNS IN TOP FREE-TO-USE MOBILE APPS

We classify malicious designs on 240 trending applications available on Google Play Store [12]. In the next sections, we detail how we executed the study and the obtained results.

Corpus Generation

We focus on applications with the following features: (1) available on the Android platform, (2) free of charge to download, and (3) trending in the US market.

We choose Android because it is the most popular platform among smartphone and tablet users [87]. Similarly, we only focus on free-to-use apps, because of their higher popularity [89].¹ Finally, we study top trending applications to best sample apps that users may employ in their everyday life.

While it is not possible to obtain the names of most downloaded apps from the Google Play store, we can gather the list of the most trending ones. The Google algorithm that calculates apps ranking is not public, and it has changed over the years. From Google official announcements, we see that app downloads and user engagement are some of the parameters used in this ranking [80]. Such ranking of apps is suited for the scope of our study because it also considers new apps that have gained high popularity in the latest period. For instance, in the months we performed the classification, the FaceApp [8] application gained much traction in a short time. Probably, considering an overall download ranking, this application would have had a hard time reaching the number of downloads of more senior apps; therefore, it would not have been added to our list.

The Google Play Store organizes apps in eight main categories: Photography, Family, Shopping, Social, Music and Audio, Entertainment, Personalization, and Communication. We exclude the Personalization category because apps in this category are all composed of Android launchers (*e.g.*, set of icons, widgets, wallpapers), which are extremely different from the rest of the studied applications. Although news apps are popular among users [88], we note that they were scarce in the remaining seven categories. Therefore, we include a News and Magazines category on the list.

For each category, we select the 30 most trending mobile apps. This selection was performed by using a crawler that collected data from the SensorTower [20] website, which allows users to see the list of most trending apps. The crawling was executed among the 12th and 13th of July 2019. The country of selection was set as the US (Europe and global selections were not possible), which had the broadest and biggest range of users of Western countries that could be selected on SensorTower.

The crawler logged 400 most trending free apps of each category and saved additional information about each application (*e.g.*, number of installs, user ranking, and number of reviews). From this list, we selected the top 30. However, certain apps had to be skipped for one of the following reasons: (i) the application was not available anymore, (ii) the application was not available in the country of the authors, (iii) the app already appeared in a previous category, (iv) the app is a launcher. If an app needed to be skipped, we included the next one in the ranking.

Our final list was therefore composed of 30 most trending apps for eight different categories, for a total of 240 Google Play applications. The list also includes applications such as Facebook [9], Amazon [1], Twitter [25], Netflix [15], and Spotify [22].

¹In the case of Netflix, which was the only free app with a paywall, we subscribed to their free-month service to use the application.

Methodology

In the studies by Moser *et al.*, [65] and Mathur *et al.*, [63], researchers have collected screenshots of segments of pages to recognize malicious designs in e-shopping websites. In some instances, though, one can infer the presence of Dark Patterns only interacting with the artifact. For instance, Bait and Switch is a design that changes the meaning of certain actions to trick the user. Clicking on a download button should mean that the user wants to download a selected item, not showing an Ad asking to upgrade to premium. The Ad per se may not contain Dark Patterns, but the interaction needed to reach that interface is malicious. For this reason, we analyze each app while in use, instead of relying on static images. Particularly, we first record example usage of each app, then we classify the resulting videos.

Recording Methodology

The recording process was split among the first two authors of this paper, who used half of the apps each. To record each app, both authors used a One Plus 5, with the latest Android version [16]. Two new Gmail [11] accounts were created to perform the study. Furthermore, two new sim cards were also bought to protect the privacy of the researchers while using the apps.

The use of each app was recorded with an external Android application [3] that captures the mobile's display. The researchers started the recording right before launching the app.

Every application was used for ten minutes, for a total of 2,400 minutes (40 hours) of recorded usage. During the ten minutes, the researchers performed the following tasks (when available), similarly to an inspection walk-through [70]: (i) creating an account and log out; (ii) closing and reopening the app; (iii) visiting the market page; (iv) going to the setting page; (v) continuing shopping until checkout; (vi) trying to select product names in e-shopping; (vii) using the app for its intended use (*e.g.*, playing games, browse news article).

This walk-through protocol ensures consistency in our method but has the drawback that it does not cover the cases of apps with hidden features or mechanisms that are only unlocked after an app has been used for a while. Moreover, each app is in the new state: It has never been opened before the beginning of our recording.

We did not purchase any products or services in apps. In e-shopping applications, we stopped right before buying the item(s). Although specific Dark Patterns may appear only after performing a purchase, we could not afford to buy products for each considered app. We did, however, subscribe to free services if the app was not usable without registering (as in the case of Netflix).

Classification Method

After the recording, we randomly selected 40 of the 240 apps (five for each of the eight categories) and classified any instances of Dark Patterns following the taxonomy of Gray *et al.*, [45]. The classification was performed in pair by the first two authors of the paper. In this phase, both researchers analyzed the videos together to mitigate the risk of DP-blindness. Disagreements on a specific Dark Pattern were noted for later analysis; these cases were then discussed with a third researcher, also knowledgeable about Dark Patterns: The final decision on the Dark Pattern classification was taken by majority voting. This initial set allowed us to understand the power of the considered taxonomy, as well as to decide additional rules for the classification of future Dark Patterns.

In contrast to previous work [65, 63], the two researchers continued the classification together for the remaining 200 apps. In fact, we found that DP-blindness, especially in video recordings, also affected experts in the field. After the entire classification process (which lasted 120 hours), the two authors double-checked the classification sheet to find mistakes.

We did not count re-occurrences of Dark Patterns, meaning that each Dark Pattern was reported only the first time it appeared. We consider Dark Pattern as a re-occurrence of a previous one if the same UI would appear by performing a similar interaction (*e.g.*, clicking on a button, opening the setting page). We made this decision to reduce the effect of how the app was used during the recording. Instead, we kept track of Dark Patterns if the same interaction would give a different malicious UI design as a result.

Taxonomy Adaptation and Interpretation of Dark Patterns Although we found the taxonomy by Gray *et al.*, [45] to be descriptive enough after the testing phase, we had to extend and adapt it to our scenario.

First, we could not include the classes Forced Continuity and Gamification. For the former class, apps continue users' subscription also after the end of the plan, therefore this class requires one to subscribe to certain programs, which we did not do during the recording phase. The Gamification Dark Pattern forces the user to repeat certain actions (often dull) to continue in the game. Unfortunately, this instance of Dark Pattern is hard to perceive in the first ten minutes usage of an application. Especially at the beginning of a game, it seems that app authors try to increase user engagement and propose more interesting features.

We found instances of Dark Patterns that were not explicitly included in the considered taxonomy. For instance, watching an Ad to unlock certain features was not described. However, we found that this Dark Pattern may easily fit in the Forced Action category (*e.g.*, force users to perform actions to obtain something in return) [45, 35].²

Understanding designers' intentions and ethical decisions is subjective and may lead to imprecision; thus, we limited our research exclusively to the final UI product. Therefore, on every occasion in which an interface seemed to benefit the app rather than the user, we classified the design as a Dark Pattern. For instance, if an app asks for location permissions and the UI seems to prefer the 'accept' option, we consider it as a malicious design (False Hierarchy in this case), even though the designers may have intended this feature to speed up the interaction process.

Furthermore, to improve consistency and reduce subjectivity in the classification, we limited the number of cases we consider

²Our dataset discusses few additional adaptations and choices [6].

Table 1. Dark Patterns and their associated subclasses, according to the considered taxonomy. The global label indicates whether the DP can only appear in an app a single time (S) or multiple times (M).

DP Case	Classes	S/M		
Ad with interactive game	Disguised Ad	М		
Moving Ads button	Aesthetic Manipulation	М		
Small close button on Ad	Aesthetic Manipulation	М		
A pop-up appears and interrupts the user in their task	Nagging	Μ		
Invite friends to get something in return	Social Pyramid	S		
Ad appears as normal content	Disguised Ad	Μ		
A sponsored content not clearly different from rest Disguised Ad of the content				
Icons\buttons are Ads, but it is not clear	Disguised Ad	Μ		
Countdown on Ads	Forced Action	Μ		
Daily\weekly rewards or features	Forced Action	S		
Login to obtain some rewards\bonus	Forced Action	S		
Countdown on rewards	Forced Action	S		
Watching Ad to unlock feature	Forced Action	S		
There are two or more options, but the one that is more beneficial for them is more prominent	False Hierarchy	М		
Terms of service is small and/or greyed out	Hidden Info.	М		
Countdown offer	Toying With Emotions	М		
Multiple currencies	Inter. Currency	S		
Shame user for not doing something	Toying With Emotions	М		
Pop-up to rate	Nagging Price	Μ		
Unable to select product names (while shopping)	Comparison Prevention	S		
The notifications (and\or emails and sms) are preselected	Preselection	S		
The option is preselected	Preselection	Μ		
App already follows pages by default	Preselection	М		
Send usage data preselected	Preselection, Privacy Zucherking	М		
Private settings related dps	Privacy Zuckering	М		
Not possible to delete account	Roach Motel	S		
Not possible to logout	Roach Motel	S		
Sneak into basket unwanted items	Sneaking	S		
Double negatives in selections	Trick Question	MM		
It looks like you have to login, but you can actually use the feature (app) for free	Aesthetic Manipulation	М		
User clicks a feature (which does not look like a premium) and get a PRO ad or open google play	Bait & Switch, Disguised Ad	М		

as Dark Patterns. For instance, for the Bait and Switch class, we only included the case in which the user clicks on a feature that looks available to be used for free and find out that it is, instead, only accessible for premium users or by downloading another app. During the classification of the first 40 apps, we found the Bait and Switch category to be too generic, thus too subjective; the aforementioned more conservative approach mitigated this issue. Overall, we considered 33 Dark Pattern cases, for the 16 subcategories [45] (see Table 1). Given the nature of some of the studied Dark Patterns (*e.g.*, 'It was not possible to delete account'), twelve cases could be counted only once per app (S in Table 1). Each

Dark Pattern case may include more than one Dark Pattern class. Furthermore, Dark Patterns are not mutually exclusive, as one case may appear in conjunction with one or more other Dark Pattern cases. In the results, we refer to Dark Patterns as the number of occurrences of all subcategories.

Results

Among the 240 studied apps, 95% included one or more Dark Patterns in their interfaces. Overall, 1,787 Dark Patterns were found among all apps, with an average of 7.4 malicious designs per application (std. dev.: 5). Almost 10% of the apps included 0, 1, or 2 Dark Patterns (N=33), 37% of the apps contained between 3 to 6 Dark Patterns (N=89), while the remaining 49% included 7 or more (N=118).

DP Classes in Mobile Apps

Among the five DP macro-categories, apps contains an average of 2.7 classes each (std. dev.: 1.1), with 37% of the apps including 3 (N=89), 25% with 4 or 5 (N=62), 23% having 2 (N=55), and 14% including 1 or none (N=34).

Considering the 16 subcategories (Table 1), apps contained 4.3 classes on average (std.: 2.6). Most apps (63% N=152) contain at least four different subcategories. The most frequent DP subcategory was Nagging (N=352), followed by False Hierarchy (N=299) and Preselection (N=210).

In Figure 1, we show the percentage of apps with at least one occurrence of each subcategory. Most apps (55%) interrupted the users in some way, to ask permissions, rate their product, or to show Ads. Often these pop-ups gave one or more options to the user, and many times the alternative that benefited the app was aesthetically favored. This contributed to the False Hierarchy class being present in 61% of the apps.

A total of 60% of the apps also include Preselection Dark Patterns. The most frequent DP among this subclass is notification preselection (push, email, and SMS) (N=121). Among these applications, 81 contain more than two notifications already preselected.

The app with most Dark Patterns in our corpus was 'Call Free -Free call' [5], with a total of 23 Dark Patterns, belonging to 10 different subcategories. Wish [26] followed, with 20 different malicious designs in 8 subcategories. Twelve apps contained no Dark Patterns (5% out of 240 applications); among these: Snapseed [21], Lego Juniors [14], and Barcode Scanner [4].

DPs and App Categories

By measuring the correlations between the number of Dark Patterns and app categories (we ran Welch ANOVA since our data failed parametric assumptions), we found that the News and Magazine category had fewer Dark Patterns when compared to other types: Music and Audio, Entertainment, Shopping, Social, and Communication (F[7,232]= 3.390, p<0.05). Besides this, we did not find any other significant correlation.

Discussion

Through our manual classification, we found that the vast majority of trending applications use some form of malicious design to obtain certain responses from users.

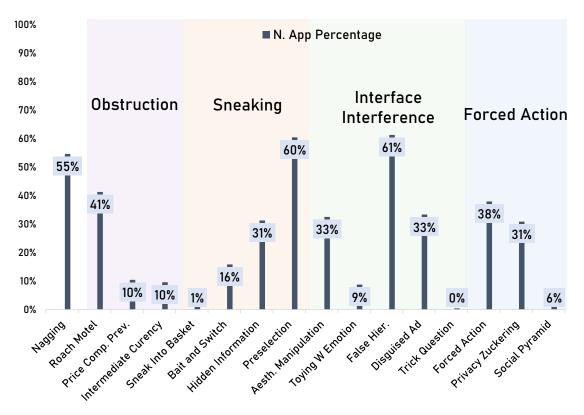


Figure 1. Percentage of apps containing each subcategory.

Although the majority of the found Dark Patterns "simply" manipulates user interfaces, there are cases where more sensitive actions are involved. For instance, 31% of the apps contain Privacy Zuckering, whose most common cause is privacy conditions accepted upon clicking some buttons or continuing with the registration process. We considered only cases where these labels were particularly small and hard to find. Often, this information was greyed or hidden by some other UI elements. On some other occasions, the app would activate by default the 'send usage data' in the setting page. Also, particularly popular applications, such as Firefox [10] and Reddit [17], included this DP instance.

About Roach Motel Dark Patterns, we only considered the following two cases: 'It is not possible to logout' and 'It is not possible to delete the account'. This subcategory appeared in 41% of the apps; however, the majority of apps did not require an account to be used. Among the apps that allowed us to login, the vast majority did not include a 'delete account' feature within the app. Although we connected through our Gmail account whenever available, we believe that app developers should include at least a link to the Gmail account management page from their apps, since some users may be unaware of its existence or find it hard to reach it. Among the apps that do not include this feature, we found Spotify, Wish, Instagram [13], and Amazon Photos [2].

During the classification, we did not question the designer's intentions; instead, we focused on the final UI. Some UX choices could be the result of mistakes, pressure from management, or mimicking popular designs [44]. For instance, the case of the inability to disconnect Gmail accounts was long discussed among authors: Although we recognize that designers might have copied from other apps, we also found that the inability to delete an account favors the app rather than the user, and we label it as a Dark Pattern. Copying from others may explain part of the pervasiveness of DPs in mobile UIs.

Finally, some subcategories did not appear often. For instance, the Price Comparison Prevention was found 23 times in 240 apps. However, this DP is detectable in Shopping apps only (N=30), in which it appeared in 77% of the cases.

ONLINE EXPERIMENT

Luguri and Strahilevitz [60] found that mild and aggressive Dark Patterns can have a significant impact on user behavior. While users perceived aggressive Dark Patterns as particularly annoying, mild Dark Patterns had lower impacts on users' experience. We hypothesize that users may have developed a sort of DP-blindness to malicious design. To study this in detail, we carry out an online experiment in the form of an online survey that included videos of the apps' usage.

The questionnaire received 589 answers from users with over 40 distinct nationalities and different background experiences. In the following, we report on the design of the study, its participants, and the final results, as well as discuss our analysis.

Design and Structure

The experiment, in the form of an online survey, started with a small introduction, where we stated that participants would be asked to watch videos to evaluate the overall user experience of apps. For each user that participated in the study, we donated two dollars to a charity of user's choice (e.g., Wikimedia Foundation, Free Software Foundation).

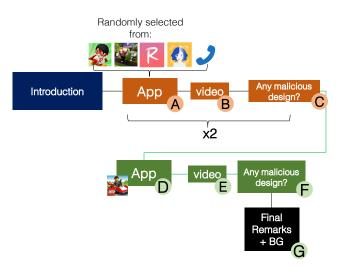


Figure 2. Structure of the online survey.

After this introduction, we followed the structure as represented in Figure 2. Each user evaluated three apps in this order: two containing malicious designs (randomly selected from: Tag with Ryan [23], Roblox [18], Romwe [19], Talkatone [24], Face Reading [7]) and one that did not (Lego Juniors).

For each app, users were first asked if they have ever used the app, only heard about it, or never come across it. If users used the app, we asked how often they used it in the last year, how they would rate it (one to five stars), and to briefly explain the reasons behind the rate (Steps *A* and *D* in Figure 2).

Once users completed this part, on the next page, they could watch a 30-second video and answer usability questions on the app (ease of understanding, ease of use) with a 5-point Likert scale (from 'Totally disagree' to 'Totally agree'). We also asked to rate the app again and briefly motivate the rating (step *B* and *E* in Figure 2).

Subsequently (Steps *C* and *F* of Figure 2), in a new page of the survey (with no possibility of going back), participants were asked if they could spot any malicious designs in the previous video. In the question, we defined a malicious design as: "e.g., user interfaces crafted to trick the users in doing things they do not want to do or try to manipulate the user in some way." To this questions, users could answer 'yes,' 'no,' or 'not sure.' If the answer was 'yes' or 'not sure,' we also asked to briefly explain the malicious design. Overall, we did not prime users on Dark Patterns and its definition; instead, we always used the more generic 'malicious design' term. We made this decision to mitigate possible biases and to capture DP-blindness. Moreover, we asked this question after each video, and not after all apps, so that people would more easily remember its content and interactions.

Finally (step G in Figure 2), we showed users screenshots of the malicious designs for each app they evaluated. If they previously reported having identified some maliciousness, we

asked if it was the same as just described. If instead, they did not spot it, we asked why ('I did not see it,' 'I did not found it to be malicious,' 'Other reasons'). Moreover, participants were asked to evaluate how annoying each malicious design was (from 'Very annoying' to 'Not annoying at all'). We concluded the experiment by asking background information.

We used a fixed DP-DP-NoDP order in our study for the following reasons:

- 1. We start with Dark Pattern as a way to measure (without losing any participant) to what extent users recognize the presence of Dark Patterns when they are not informed (or primed) about this concept, yet. Only after seeing the first app, participants read the first questions that ask about DPs.
- 2. We continue with Dark Pattern to measure the impact of a priming Dark Pattern task on a target Dark Pattern task [64], an experimental priming design of two consecutive target trials is the standard and shows reliable priming effects on the second trial (as opposed to an interrupted series).
- 3. Having NoDP last allowed us to measure how much users would recognize the absence of Dark Patterns (after they learn about them) while fulfilling the previous two points.

Selected Dark Patterns and Mobile Apps

To study if users may spot Dark Patterns in user interfaces, we used five apps (from our dataset) with Dark Patterns and one without any Dark Patterns. Each user evaluated three apps, two containing a Dark Pattern and one free from malicious designs. The first two apps would rotate among the aforementioned five. Instead, the last one (without Dark Patterns) was always the same.

With this design, we aimed to not only capture DP-blindness but also study potential learning effects. We hypothesized that after the first app evaluation, users would be more attentive to possible Dark Patterns.

We portraved five instances of Dark Patterns for five different macro-classes [45] to study blindness depending on the Dark Pattern category. We picked five subclasses: Nagging, Intermediate Currency, False Hierarchy, Forced Action, and Sneak into Basket (see Figure 3). We chose only a subset of the classes to limit the length of the survey. In addition, other classes of Dark Patterns were not suited for our study. For instance, it is hard to portray the impossibility of selecting product names in the Price Comparison Prevention class in a video. An additional challenge we faced was that most malicious designs do not comprise one class only. For instance, in our dataset, we could not find a Sneak into Basket without a Preselection UI (e.g., insurances preselected by default while buying products). However, we could not find another suitable occurrence of the Sneaking class. For this reason, we kept the Sneak into Basket Dark Pattern even if in conjunction with the Preselection one (see Figure 3, Romwe app). We keep a note of this factor in the analysis and discussion of the results.

In summary, we started by selecting the Dark Pattern cases from each top category of Dark Pattern. Some types of Dark Pattern did not fit the experiment, and others were never

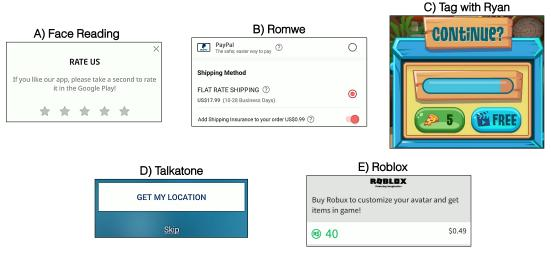


Figure 3. Screenshot of Dark Patterns of the five apps used in the survey. A) The Face Reading app contains a popup rating that interrupts the user (Nagging). B) The Romwe e-shopping app, adds an insurance by default when checking out (Sneak into Basket, and Preselection). C) The Tag with Ryan app, asks the user to watch an Ad to continue playing (Forced Action); D) The Talkatone app highlights the "Get my location" option either than the skip one (False Hierarchy). E) The Roblox app has many currencies (Intermediate Currency).

present in isolation for 30 seconds. These two characteristics dictated stringently which apps we could use, and we picked them accordingly.

Participants

We recruited users through social media, universities' mailing lists, and by snowballing out of our networks. The survey had 589 completed responses. Overall, 58% of the participants are women, 39% are men, 2.5% preferred not to disclose, and 0.5% chose to self-describe. The reported age ranged from 19 to 77 years old (avg.: 30.3, std.: 10.75). We had participants of 46 different Nationalities (e.g., United States, UK, German, Brazilian, Italian, Swiss).

Most respondents reported to have attended secondary school (45%); in addition, several participants have a bachelor (31%), master (42%) or doctoral degree (23%). Among the college degrees, 28% were in Computer Science, Web Design, or Information Technology.

The vast majority of our participants use their smartphones every day (98%), while they use tablets less frequently (47%). Finally, most participants have no previous familiarity with any of the apps used in the experiment (88%).

Results

DP-Blindness

As we randomly assign two apps to each participant, a different amount of participants answered questions about different apps. For instance, 239 participants answered questions about Face Reading, while 248 answered questions about Romwe. As the third app, we assigned Lego (control) to all participants. Table 2 presents the total amount of participants per app, as well as how many users spotted a malicious design.

Regarding whether the participants could identify malicious designs, we gave the participants the following options: 'yes', 'not sure', 'no'. We computed 1,767 answers (1,178 without the control) to this question as each participant answered this

question to three videos. Overall, the majority of our users did not spot malicious designs in the app containing Dark Patterns (55%), some were unsure (20%), and the remaining found a malicious design in the app (25%). In the control task, 86% of users were able to recognize that the app had no Dark Patterns.

After showing the video, we asked participants to rate the apps and comment on the rating. In a new page of the survey, we asked participants if they identified any malicious designs in the videos they just watched. Therefore, on the rating page, participants were not yet primed about malicious designs. We analyzed their comments to check whether they could identify or suspect of a Dark Pattern. Overall, out of 366 participants that answered the open question, only 7% somehow mentioned a Dark Pattern in their answers.

At the end of the study, we showed the Dark Patterns of the apps to participants that answered 'yes' or 'not sure' to the previous question. We asked these participants whether what they identified as the malicious design was the same as the Dark Pattern shown. We did not ask this question to participants that identified malicious designs on Lego as it has no Dark Pattern. Among the ones that have spotted a Dark Pattern, only 24% of participants considered their answer correct, while the remaining 56% were unsure or considered their found malicious design different from the one we showed. Although most participants did not correctly identify the expected Dark Patterns, their approach towards the task showed implicitly distrusts in the application. For this reason, in the following analysis, we do not exclude participants that did perceive a malicious design but not the expected Dark Pattern.

DP-Blindness on Apps and Order

We performed a Chi-square test to verify the impact that different apps have on the number of detected and undetected Dark Patterns. We found that exists a correlation between apps and the number of Dark Patterns reported by the participants ($\chi(10) = 221.167$ and p < 0.001).

Table 2. Participants that answered questions regarding each app. Partic. = Amount of participants; Malicious Design = Whether they identified a malicious design on the first app; Same as DP = Whether the malicious designs identified by the participants ("yes" or "not sure") are the same DPs we identified.

	Partic.	Malicious Design			Same as DP		
Арр		No	Not Sure	Yes	No	Some what	Yes
Face Reading	239	129	39	71	34	18	58
ROMWE	248	159	55	34	47	22	20
Roblox	227	103	66	58	36	41	47
Talkatone	246	135	44	67	34	24	53
Tag with Ryan	218	125	34	59	18	24	51
Lego	589	510	50	29	-	-	-
Total	1,767	1,161	288	318	169	129	229

Among all apps, The Romwe application was the one that performed the worst (we ran pair-wise Chi-square and found significance against all other DP-apps, p < 0.05). The e-shopping app has the lowest percentage of Dark Patterns found (14%) when compared to all other applications containing Dark Patterns. In contrast, the remaining DP-apps performed similarly among each other. As expected, the Lego task was the one in which respondents performed the best against all other applications (p < 0.05).

While analyzing the first app, the participant was not told to pay attention to the presence of a malicious design. However, while looking at the second app, they were more conscious of this objective. For this reason, we investigated how the order in which the apps were shown influences the finding of Dark Patterns. We performed a Chi-square test that confirmed that users are more attentive in searching Dark Patterns after the first app ($\chi(4) = 58.201$ and p < 0.001).

DP-Blindness and Demographic

The ability to find a malicious design may be influenced by previous knowledge they have about Dark Patterns. We checked this hypothesis performing a Chi-square test on the correlation between the participants' experience and their answers when asked if they noticed a Dark Pattern in the app. The test confirmed that the association is statistically significant ($\chi(6) = 81.699$ and p < 0.001). We did not obtain any statistical differences in correlations among users age, employment status, or level of education.

Discussion

The majority of our users were either not able to detect Dark Patterns or were not sure about it. Some participants explained that Dark Patterns are so widely spread and common among modern applications that they become part of the normal interaction flow when using apps. On this matter, when asked to give general feedback about our experiment, one of our participants stated:

"As a remark on the watching an ad malicious design [*i.e.*, Forced Action Dark Pattern in Tag with Ryan]: that may be so common already that we just do not consider it any more, and it allows us and really highlights the option to choose. Thus, I think it is good to highlight this issue, our attention for such designs are somewhat fading due to the exposure."

Similarly, another participant explained that Dark Patterns are so ubiquitous that they did not mark them because they assumed that the user might already know about the mechanism. Pervasiveness may be one of the reasons why Dark Patterns are hard to spot. However, users perform better when more knowledgeable on the topic or primed on the issue, thus indicating that knowing about Dark Pattern does help to detect them, despite their prevalence.

Some users also commented about the importance of such experiments, since they can make the population aware of the issue, as well as alert parents on the use their kids have on mobile applications. About this, one of our participants wrote:

"... That kids are being targeted to advertising every X minutes or even seconds cannot be good for their brains and behaviour! This is a topic that must be investigated"

As previously mentioned, children are less aware of the difference between Ads and real content and are more easily manipulable than adults [36, 75, 95]. In this context, Dark Patterns can be a significant issue. For instance, the Nagging malicious design, the most common Dark Pattern in our classification, often interrupts users to display Ads or features accessible only through payments. Given these factors, it is particularly relevant to continue the discussion on malicious designs and inform the users of the possibility of DP-blindness.

IMPLICATIONS

The results of our studies reveal several aspects with implications for researchers, mobile app users, and designers. We provide an overview of the outcomes as well as the impact of our findings for different stakeholders.

More empirical research is needed. One of the most surprising results of our study relates to the high pervasiveness of Dark Patterns in mobile apps; 95% of the considered apps include one or more forms of Dark Patterns. This opens questions concerning the causes behind their introduction as well as the motivations leading designers to introduce malicious designs. We argue that more research on the harmfulness of each specific Dark Pattern category should be conducted to inform users about potential privacy and security threats. Furthermore, it is still unknown whether there exist specific instances of a certain malicious design category that are more problematic than others: in this sense, a characterization of Dark Patterns could be a useful means to address the lack of knowledge on their relevance and impact. While previous work [40, 98] has started investigating this direction, we argue that this is still an open research debate.

On the perspective of experts. With the contributions of this paper, designers can take advantage of the concrete set of Dark Patterns and their prevalence as a basis to increase awareness around the problem, as well as extend their knowledge on principles of ethical design. Also, our taxonomy can warn practitioners about the risk of mimicking mechanisms from other, even popular UIs. Furthermore, researchers can use our benchmark to refine the taxonomy of Dark Patterns further and extend it by classifying and discussing cases not included in our study.

Finally, future research could recognize commonalities among Dark Patterns and, therefore, help the automatic recognition of malicious designs also thanks to our classification dataset.

On the perspective of users. While our work tries to bring contributions that mainly target the academic community, we hope that it also provides information to users. Indeed, according to our findings, users are generally not aware of and cannot correctly recognize malicious designs. On the one hand, this reinforces the idea that more automated solutions would be required. On the other hand, our findings highlight that users should be more careful when using mobile apps. The community can use our data to build educational tools for mobile users who can learn the concept of Dark Patterns, reduce user's blindness, and experiment with these tools to understand the risks of Dark Patterns. For instance, a publicly available platform can be created to inform parents/educators on the risks of Dark Patterns for children as well as guiding them in the interaction with certain apps.

LIMITATIONS

Although we followed previous research in the field of Dark Patterns [45] and the considered taxonomy was particularly powerful for our tasks, certain adaptations were necessary. Some malicious designs were not stated by authors, thus we needed to interpret definitions of classes to associate Dark Patterns. Similarly, some borderline cases may be seen as malicious designs or not depending on the viewer. In our classification, we tackle this problem by first conducting the task in pairs and, secondly, discussing our opinions with a third researcher during testing.

To further maintain coherency among different apps, we restrict the number of cases to be considered as malicious designs. For instance, we did not include all the features discussed by Moser et al. [65] in e-shopping applications. Despite the necessity to restrict the scope of the study, the quantity of found Dark Patterns remains particularly high.

We studied free apps of the Android platform and classified instances of Dark Patterns that appear in the first ten minutes usage of the application. Different Dark Patterns may be found outside of this scenario. Paid apps may have fewer Dark Patterns and specific Dark Patterns might appear only later in the use of an application. However, free apps are the most popular among users [89], and ten minutes of usage were enough to explore most of the UIs of the app.

While we followed a structured list of tasks among all apps during the recording [70], differences among usage might exist. Although we recognize this factor as a possible limitation of our classification, this process better represents the normal behavior that users might have on the apps. This behavior strictly depends on the features that application offers and, for this reason, it can only be partially generalized.

As for the second study, we analyzed DP-blindness through an online experiment. By design, we had to ask questions on the Sneak into Basket Dark Pattern while it co-occurred with a Preselection UI since there was no other individual instance of the former. This may have introduced some form of bias due to the mixed effects of the two dark patterns. Nevertheless, in the survey we explicitly asked participants to comment on the malicious UI detected (if any): from the analysis of the comments, participants who perceived the presence of a problem-focused on Sneak into Basket, thus suggesting that they may not have been biased by the co-occurrence of the two patterns.

Watching a video and actively using an app are two different experiences. For this reason, it might have been more difficult for respondents to spot Dark Patterns than in real-life situations. Our choice was guided by the goal of studying the effect of DP-blindness on a wide number of participants. However, in the future, an in-lab user study might be conducted to compare our results with the active use of apps. Similarly, some users stated that it was hard for them to capture the context and goals of the apps in thirty seconds. Deciding the right length of the videos was one of the challenges of this experiment. Too long videos would have invalidated DP-blindness results since users would need to remember too many UIs and interactions. Thirty seconds was the best compromise we could find.

Furthermore, given the difficulty in finding apps without multiple instances of Dark Patterns in less than 30 seconds, we were limited in the selection of the applications for our experiment. In the future, different apps and more types of Dark Patterns should be studied to experiment with the DP-blindness effect under different conditions. This study could be carried out by implementing ad-hoc applications employing Dark Patterns in isolation. Although with this approach the experiment may lose external validity, more types of malicious designs and different UIs could be studied.

Finally, due to our recruitment process, many participants had a high level of education (e.g., 23% have a doctoral degree), thus limiting the representatives of our sample with respect to the overall population of mobile app users.

CONCLUSION AND FUTURE WORK

In this paper, we presented two studies we conducted to assess the prevalence of dark patterns in mobile applications and the user's perception of the problem. We first analyzed 240 apps belonging to 8 different categories on the Google Play Store and manually identified and classified dark patterns they included, finding that 95% of the analyzed apps contain one or more Dark Patterns. Afterward, we conducted an online experiment involving 584 respondents who were asked to rate the UI of a subset of apps considered in the first study. The outcome highlighted that most of the times users could not perceive the presence of malicious designs. These results lead to several implications and challenges, e.g., how to increase the user's awareness of dark patterns: these represent the main item of our future research agenda, which targets the definition of methods to identify and characterize dark patterns.

ACKNOWLEDGMENTS

L. Di Geronimo gratefully acknowledges the support of the Digital Society Initiative of the University of Zurich. A. Bacchelli, E. Fregnan, L. Braz and F. Palomba gratefully acknowledge the support of the Swiss National Science Foundation through the SNF Projects No. PP00P2_170529 and No. PZ00P2_186090.

REFERENCES

- [1] 2019a. Amazon. (2019). https://www.amazon.com
- [2] 2019b. Amazon Photos. (2019). https://www.amazon.com/ Amazon-Photos/b?ie=UTF8&node=13234696011
- [3] 2019. ApowerREC Google Play page. (2019). https://play.google.com/store/apps/details?id=com. apowersoft.apowerrec&hl=en
- [4] 2019. Barcode Scanner Google Play page. (2019). https://play.google.com/store/apps/details?id=com. lego.bricksmore
- [5] 2019. Call Free Free Call, Google Play page. (2019). https://play.google.com/store/apps/details?id=call. free.international.phone.call
- [6] 2019. Experiment Dataset. (2019).10.5281/zenodo.3601501
- [7] 2019a. Face Reading Google Play page. (2019). https://play.google.com/store/apps/details?id=app. facereading.signs
- [8] 2019b. FaceApp Google Play page. (2019). https://play.google.com/store/apps/details?id=io. faceapp&hl=en
- [9] 2019. Facebook. (2019). https://facebook.com
- [10] 2019. Firefox. (2019). https://www.mozilla.org/en-US/firefox/new/
- [11] 2019. Gmail. (2019). https://gmail.com
- [12] 2019. Google Play Store. (2019). https://play.google.com/store
- [13] 2019. Instagram. (2019). https://www.instagram.com
- [14] 2019. Lego Juniors Google Play page. (2019). https://play.google.com/store/apps/details?id=com. lego.bricksmore
- [15] 2019. Netflix. (2019). https://netflix.com
- [16] 2019. One Plus 5. (2019). https://oneplus.com/5
- [17] 2019. Reddit. (2019). https://www.reddit.com/
- [18] 2019. Roblox Google Play page. (2019). https://play. google.com/store/apps/details?id=com.roblox.client
- [19] 2019. Romwe. (2019). https: //play.google.com/store/apps/details?id=com.romwe
- [20] 2019. SensorTower. (2019). https://sensortower.com
- [21] 2019. Snapseed. (2019). https://snapseed.online
- [22] 2019. Spotify. (2019). https://spotify.com
- [23] 2019. Tag With Ryan Google Play Page. (2019). https://www.amazon.com/Amazon-Photos/b?ie=UTF8&node= 13234696011
- [24] 2019. Talkatone Google Play page. (2019). https://play.google.com/store/apps/details?id=com. talkatone.android

- [25] 2019. Twitter. (2019). https://twitter.com
- [26] 2019. Wish. (2019). https://www.wish.com
- [27] Monica Anderson and Jingjing Jiang. 2018. Teens, Social Media & Technology Overview 2018. Technical Report. Pew Research Center, https://www.pewinternet. org/2018/05/31/teens-social-media-technology-2018//.
- [28] Carmelo Ardito, Paolo Buono, Danilo Caivano, Maria Francesca Costabile, and Rosa Lanzilotti. 2014. Investigating and promoting UX practice in industry: An experimental study. *International Journal of Human-Computer Studies* 72, 6 (2014), 542–551.
- [29] Dan Ariely and Gregory S Berns. 2010. Neuromarketing: the hope and hype of neuroimaging in business. *Nature reviews neuroscience* 11, 4 (2010), 284.
- [30] Jeffrey Bardzell and Shaowen Bardzell. 2013. What is "Critical" About Critical Design?. In Proceedings of the Conference on Human Factors in Computing Systems. 3297–3306.
- [31] Javier A Bargas-Avila and Kasper Hornbæk. 2011. Old wine in new bottles or novel challenges: a critical analysis of empirical studies of user experience. In Proceedings of the Conference on Human Factors in Computing Systems. 2689–2698.
- [32] Brian Bowman, Niklas Elmqvist, and TJ Jankun-Kelly. 2012. Toward visualization for games: Theory, design space, and patterns. *Transactions on Visualization and Computer Graphics* 18, 11 (2012), 1956–1968.
- [33] Harry Brignull. 2019. Dark Patterns. Technical Report. Harry Brignull Dark Patterns website, https://www.darkpatterns.org/.
- [34] Will Browne and Mike Swarbrick Jones. 2017. What works in e-commerce-a meta-analysis of 6700 online experiments. *Qubit Digital Ltd* 21 (2017).
- [35] Gregory Conti and Edward Sobiesk. 2010. Malicious Interface Design: Exploiting the User. In Proceedings of the International Conference on World Wide Web. 271–280.
- [36] Eveline A Crone and Elly A Konijn. 2018. Media use and brain development during adolescence. *Nature communications* 9, 1 (2018), 588.
- [37] Nicholas S. Dalton, Emily Collins, and Paul Marshall. 2015. Display Blindness?: Looking Again at the Visibility of Situated Displays Using Eye-tracking. In Proceedings of the Conference on Human Factors in Computing Systems.
- [38] Benedetto De Martino, Dharshan Kumaran, Ben Seymour, and Raymond J Dolan. 2006. Frames, biases, and rational decision-making in the human brain. *Science* 313, 5787 (2006), 684–687.
- [39] Ward Edwards. 1954. The theory of decision making. *Psychological bulletin* 51, 4 (1954), 380.

- [40] Madison Fansher, Shruthi Sai Chivukula, and Colin M Gray. 2018. # darkpatterns: UX Practitioner Conversations About Ethical Design. In Extended Abstracts of the Conference on Human Factors in Computing Systems. LBW082.
- [41] Dan Fitton and Janet C Read. 2019. Creating a Framework to Support the Critical Consideration of Dark Design Aspects in Free-to-Play Apps. In Proceedings of the International Conference on Interaction Design and Children. 407–418.
- [42] Batya Friedman, Peter H Kahn, and Alan Borning. 2008. Value sensitive design and information systems. *The handbook of information and computer ethics* (2008), 69–101.
- [43] Joseph H. Goldberg and Anna M. Wichansky. 2003. Chapter 23 - Eye Tracking in Usability Evaluation: A Practitioner's Guide. In *The Mind's Eye*, J. Hyönä, R. Radach, and H. Deubel (Eds.). North-Holland, 493 – 516.
- [44] Colin M. Gray and Elizabeth Boling. 2016. Inscribing ethics and values in designs for learning: a problematic. *Educational Technology Research and Development* (2016).
- [45] Colin M. Gray, Yubo Kou, Bryan Battles, Joseph Hoggatt, and Austin L. Toombs. 2018. The Dark (Patterns) Side of UX Design. In Proceedings of the Conference on Human Factors in Computing Systems.
- [46] Saul Greenberg, Sebastian Boring, Jo Vermeulen, and Jakub Dostal. 2014. Dark Patterns in Proxemic Interactions: A Critical Perspective. In *Proceedings of the Conference on Designing Interactive Systems*. 523–532.
- [47] Barbara Grimpe, Mark Hartswood, and Marina Jirotka. 2014. Towards a closer dialogue between policy and practice: responsible design in HCI. In *Proceedings of the Conference on Human Factors in Computing Systems*. 2965–2974.
- [48] Shipra Gupta. 2013. The psychological effects of perceived scarcity on consumers buying behavior. (2013).
- [49] Rachel Harrison, Derek Flood, and David Duce. 2013. Usability of mobile applications: literature review and rationale for a new usability model. *Journal of Interaction Science* 1, 1 (2013), 1.
- [50] David J Heeger and David Ress. 2002. What does fMRI tell us about neuronal activity? *Nature Reviews Neuroscience* 3, 2 (2002), 142.
- [51] Yu-Chen Hsieh and Kuo-Hsiang Chen. 2011. How different information types affect viewers attention on internet advertising. *Computers in Human Behavior* 27, 2 (2011), 935 – 945.
- [52] Ashley Karr. 2014. Ethical Design. Technical Report. Interactions ACM, https: //interactions.acm.org/blog/view/ethical-design.

- [53] Shinjiro Kawato and Nobuji Tetsutani. 2004. Detection and tracking of eyes for gaze-camera control. *Image and Vision Computing* 22, 12 (2004), 1031 – 1038.
- [54] Ralph Kimball and B Verplank E Harslem. 1982.Designing the Star user interface. *Byte* 7, 1982 (1982), 242–282.
- [55] Chris L Kleinke. 1986. Gaze and eye contact: a research review. *Psychological bulletin* 100, 1 (1986), 78.
- [56] Mike Kuniavsky. 2010. Smart things: ubiquitous computing user experience design. Elsevier.
- [57] Cherie Lacey and Catherine Caudwell. 2019. Cuteness as a Dark Pattern in Home Robots. In *Proceedings of the International Conference on Human-Robot Interaction*. 374–381.
- [58] Marta Kristín Lárusdóttir, Åsa Cajander, and Jan Gulliksen. 2012. The big picture of UX is missing in Scrum projects. In *Proceedings of the International Workshop on the Interplay between User Experience* (UX) Evaluation and System Development (I-UxSED). 49–54.
- [59] Henry Latham. 2018. Ethical design is a dangerous term. Technical Report. Medium, UX Collective, https://uxdesign.cc/ ethical-design-is-a-dangerous-term-b314a5e385f4.
- [60] Jamie Luguri and Lior Strahilevitz. 2019. Shining a Light on Dark Patterns. *U of Chicago, Public Law Working Paper* 719 (2019).
- [61] Kristiyan Lukanov, Horia A. Maior, and Max L. Wilson. 2016. Using fNIRS in Usability Testing: Understanding the Effect of Web Form Layout on Mental Workload. In Proceedings of the Conference on Human Factors in Computing Systems. 4011–4016.
- [62] Petri Mannonen, Maiju Aikala, Hanna Koskinen, and Paula Savioja. 2014. Uncovering the user experience with critical experience interviews. In *Proceedings of the Australian Computer-Human Interaction Conference on Designing Futures: the Future of Design.* 452–455.
- [63] Arunesh Mathur, Gunes Acar, Michael Friedman, Elena Lucherini, Jonathan Mayer, Marshini Chetty, and Arvind Narayanan. 2019. Dark Patterns at Scale: Findings from a Crawl of 11K Shopping Websites. arXiv preprint arXiv:1907.07032 (2019).
- [64] Timothy P McNamara. 2005. Semantic priming: Perspectives from memory and word recognition. Psychology Press.
- [65] Carol Moser, Sarita Y. Schoenebeck, and Paul Resnick. 2019. Impulse Buying: Design Practices and Consumer Needs. In *Proceedings of the Conference on Human Factors in Computing Systems*. 242:1–242:15.
- [66] Emily R. Murphy, Judy Illes, and Peter B. Reiner. 2008. Neuroethics of neuromarketing. *Journal of Consumer Behaviour* 7, 4?5 (2008), 293–302.

- [67] M. Nebeling, M. Speicher, and M. Norrie. 2013. W3Touch: Metrics-based Web Page Adaptation for Touch. In Proceedings of the Conference on Human Factors in Computing Systems.
- [68] Robert Nickerson, Mark Austreich, and Jamie Eng. 2014. Mobile technology and smartphone apps: A Diffusion of innovations analysis. (2014).
- [69] Jakob Nielsen. 1994a. Enhancing the Explanatory Power of Usability Heuristics. In Proceedings of the Conference on Human Factors in Computing Systems. 152–158.
- [70] Jakob Nielsen. 1994b. Usability Inspection Methods. In Proceedings of the Conference Companion on Human Factors in Computing Systems. 413–414.
- [71] Jakob Nielsen. 1999. *Designing Web Usability: The Practice of Simplicity*. New Riders Publishing.
- [72] Jakob Nielsen and Rolf Molich. 1990. Heuristic Evaluation of User Interfaces. In *Proceedings of the Conference on Human Factors in Computing Systems*. 249–256.
- [73] C. Nodder. 2013. Evil by design: Interaction design to lead us into temptation. John Wiley & Sons.
- [74] Harri Oinas-Kukkonen and Marja Harjumaa. 2009. Persuasive systems design: Key issues, process model, and system features. *Communications of the Association for Information Systems* 24, 1 (2009), 28.
- [75] Gwenn Schurgin O'Keeffe, Kathleen Clarke-Pearson, and others. 2011. The impact of social media on children, adolescents, and families. *Pediatrics* 127, 4 (2011), 800–804.
- [76] Justin W. Owens, Barbara S. Chaparro, and Evan M. Palmer. 2011. Text Advertising Blindness: The New Banner Blindness? J. Usability Studies 6, 3 (2011), 12:172–12:197.
- [77] Justin W. Owens, Evan M. Palmer, and Barbara S. Chaparro. 2014. The Pervasiveness of Text Advertising Blindness. J. Usability Studies 9, 2 (2014), 51–69.
- [78] Jay Patel, Gil Gershoni, Sanjay Krishnan, Matti Nelimarkka, Brandie Nonnecke, and Ken Goldberg. 2015. A Case Study in Mobile-Optimized vs. Responsive Web Application Design. In Proceedings of the 17th International Conference on Human-Computer Interaction with Mobile Devices and Services Adjunct. 576–581.
- [79] Christopher A Paul. 2016. Values at play in digital games. *New Media & Society* (2016).
- [80] Sarah Perez. 2017. Google Play now considers user engagement, not just downloads, in ranking games. Technical Report. Techcrunch, https://techcrunch.com/ 2017/02/28/google-play-now-considersuser-engagement-not-just-downloads-in-ranking-games/.
- [81] Jenny Preece, Yvonne Rogers, Helen Sharp, David Benyon, Simon Holland, and Tom Carey. 1994. *Human-Computer Interaction*. Addison-Wesley Longman Ltd.

- [82] S Rajeshkumar, Ridha Omar, and Murni Mahmud. 2013. Taxonomies of user experience (UX) evaluation methods. In *Proceedings of the International Conference on Research and Innovation in Information Systems*. 533–538.
- [83] J. Redström. 2006. Persuasive Design: Fringes and Foundations. In *Persuasive Technology*.
- [84] Phoebe Sengers, Kirsten Boehner, Shay David, and Joseph 'Jofish' Kaye. 2005. Reflective Design. In CC.
- [85] K. Shilton, J. A. Koepfler, and K. R. Fleischmann. 2014. How to See Values in Social Computing: Methods for Studying Values Dimensions. In Proceedings of the Conference on Computer-Supported Cooperative Work and Social Computing.
- [86] Steven J. Stanton, Walter Sinnott-Armstrong, and Scott A. Huettel. 2017. Neuromarketing: Ethical Implications of its Use and Potential Misuse. *Journal of Business Ethics* 144, 4 (2017), 799–811.
- [87] Statcounter. 2019. Mobile Operating System Market Share Worldwide. Technical Report. Statcounter, https://gs.statcounter.com/os-market-share/mobile/ worldwide.
- [88] Statista. 2018. Market reach of the most popular Android app categories. Technical Report. Statista, https://www.statista.com/statistics/200855/ favourite-smartphone-app-categories-by-share -of-smartphone-users/.
- [89] Space Technologies. 2017. How Do Free Apps Make Money? Technical Report. Space Technologies, https://www.spaceotechnologies.com/ how-do-free-apps-make-money/.
- [90] Sabrina M Tom, Craig R Fox, Christopher Trepel, and Russell A Poldrack. 2007. The neural basis of loss aversion in decision-making under risk. *Science* 315, 5811 (2007), 515–518.
- [91] Janet Patton Tracy and Michael J Albers. 2006. Measuring cognitive load to test the usability of web sites. In Annual Conference-society for technical communication, Vol. 53. 256.
- [92] Nynke Tromp, Paul Hekkert, and Peter-Paul Verbeek. 2011. Design for socially responsible behavior: a classification of influence based on intended user experience. *Design issues* 27, 3 (2011), 3–19.
- [93] Yesim Isil Ulman, Tuna Cakar, and Gokcen Yildiz. 2015. Ethical Issues in Neuromarketing: "I Consume, Therefore I am!". *Science and Engineering Ethics* 21, 5 (2015), 1271–1284.
- [94] F. Ungureanu, R. G. Lupu, A. Cadar, and A. Prodan. 2017. Neuromarketing and visual attention study using eye tracking techniques. In 2017 21st International Conference on System Theory, Control and Computing. 553–557.

- [95] Patti M Valkenburg and Jessica Taylor Piotrowski. 2017. *Plugged in: How media attract and affect youth.* Yale University Press.
- [96] Giovanni Vecchiato, Laura Astolfi, Fabrizio De Vico Fallani, Jlenia Toppi, Fabio Aloise, Francesco Bez, Daming Wei, Wanzeng Kong, Jounging Dai, Febo Cincotti, Donatella Mattia, and Fabio Babiloni. 2011. On the Use of EEG or MEG Brain Imaging Tools in Neuromarketing Research. *Journal Computational Intelligence and Neuroscience*, Article 3 (2011), 3:1–3:12 pages.
- [97] R. Mark Wilson, Jeannie Gaines, and Ronald Paul Hill. 2008. Neuromarketing and Consumer Free Will. *Journal* of Consumer Affairs 42, 3 (2008), 389–410.
- [98] José P Zagal, Staffan Björk, and Chris Lewis. 2013. Dark patterns in the design of games. In *Foundations of Digital Games 2013*.
- [99] Dongsong Zhang and Boonlit Adipat. 2005. Challenges, Methodologies, and Issues in the Usability Testing of Mobile Applications. *International Journal of Human Computer Interaction* 18, 3 (2005), 293–308.